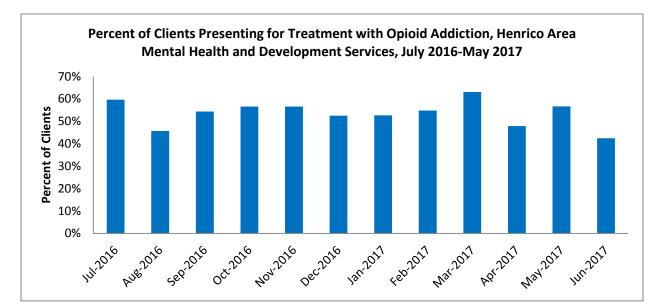


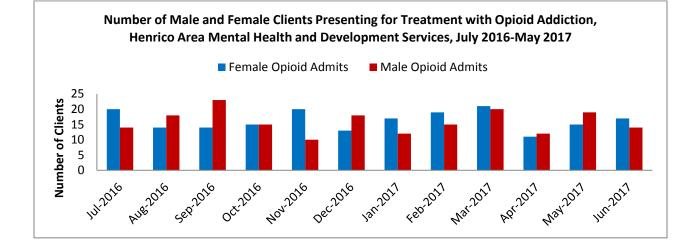
Henrico Heroin Task Force

Data Update #8

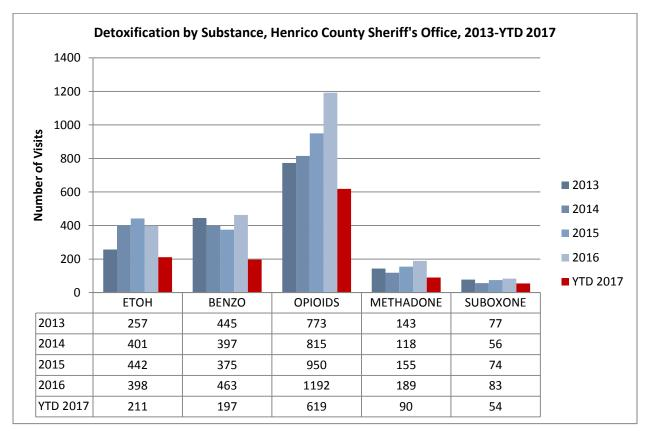
July 14, 2017

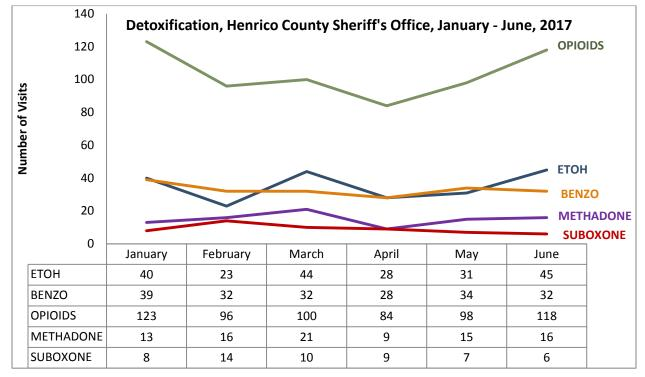


## Henrico Mental Health and Development Services:



## Henrico County Sheriff's Office:



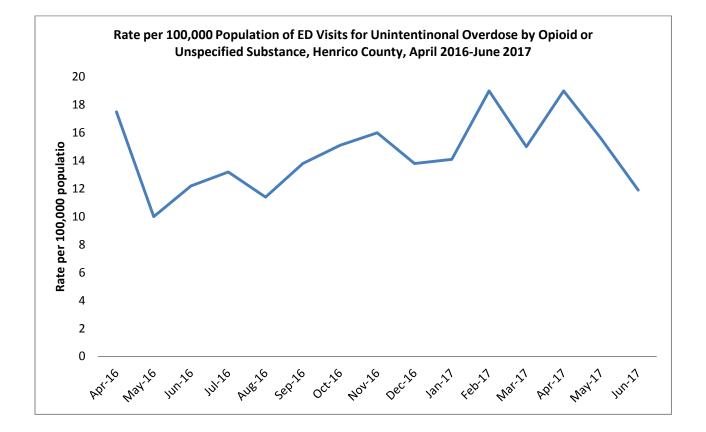


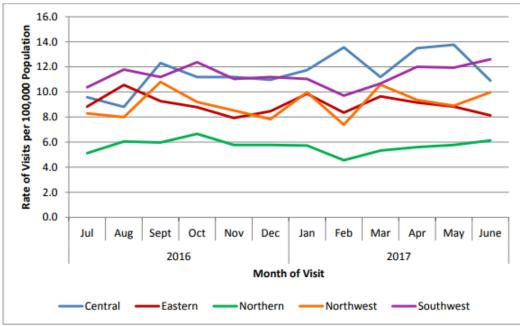
## ESSENCE:

\*ESSENCE data is based on locality of residence

Full report available: <u>http://www.vdh.virginia.gov/content/uploads/sites/13/2016/09/ED-Visits-for-</u> Opioid-and-Heroin-Overdose-June-2017.pdf

\*\*§ Between May and June 2017, fluctuations in reporting to VDH were observed. Before June, 82 acute care hospital EDs and 13 free-standing EDs submitted data. In June, one healthcare system in the Eastern Health Planning Region became unable to provide data. As a result, 77 out of an expected 82 acute care hospital EDs and 13 free-standing EDs reported data for June; any observed decreases in the count or rate of overdoses in the Eastern Region might be artificially low because of this change in reporting. Additionally, one acute care hospital ED in the Northwest Health Planning Region improved its data quality during June so that visits can be attributed to overdoses more accurately, thereby increasing the counts for that area. Please consider these changes in reporting when interpreting the contents of the ESSENCE report.





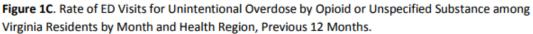
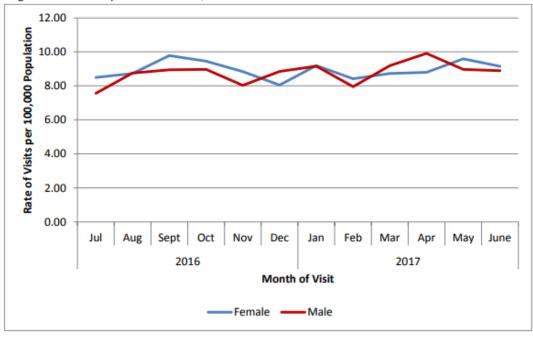


Figure 1D. Rate of ED Visits for Unintentional Overdose by Opioid or Unspecified Substance among Virginia Residents by Month and Sex, Previous 12 Months.



OCME: Updated numbers for 1<sup>st</sup> quarter of 2017 will be published in July, but were not yet available as of 7/13/2017.